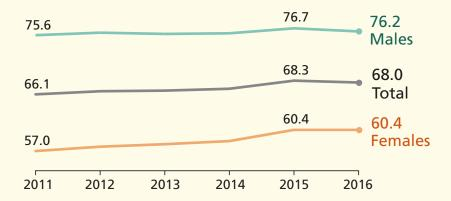
LABOUR FORCE IN SINGAPORE 2016

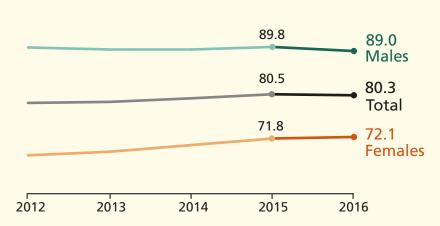
Uptrend in labour force participation rate (LFPR), due to higher female LFPR and stable male LFPR

Labour force participation rate (%) Aged 15 and over



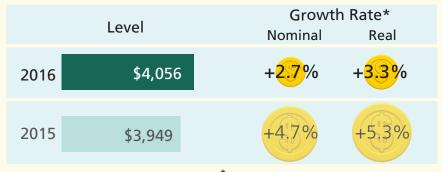
Employment rate similar to a year ago - rise in female employment rate offset decrease for males

Employment rate (%) Aged 25 to 64



Median gross monthly income from work of full-time employed residents^

Median income growth moderated in 2016



 $^{^{\}wedge}$ - Includes employer CPF contributions * - Year-on-year growth

Note: Data refers to residents and are for June periods.