LABOUR MARKET ADVANCE RELEASE Third Quarter 2016



Manpower Research and Statistics Department Singapore

October 2016

COPYRIGHT NOTICE

LABOUR MARKET ADVANCE RELEASE THIRD QUARTER 2016

© Manpower Research and Statistics Department Ministry of Manpower Republic of Singapore

All rights reserved. Further reproduction of this material is prohibited without the written permission of the copyright holder. Application to reproduce any part of this publication should be addressed to:

Director Manpower Research and Statistics Department Ministry of Manpower 18 Havelock Road #05-01 Singapore 059764 Republic of Singapore

Email: mom_rsd@mom.gov.sg

In citation, please credit the source when you extract and use the information/data from the publication.

MISSION

To provide timely and reliable national statistical information on the labour market to facilitate informed decision-making within the government and community-at-large

Statistical activities conducted by the Manpower Research and Statistics Department are governed by the provisions of the Statistics Act (Chapter 317). The Act guarantees the confidentiality of information collected from individuals and companies. It spells out the legislative authority and responsibility of the Director, Manpower Research and Statistics Department. The Statistics Act is available in the Singapore Department of Statistics website at <u>www.singstat.gov.sg</u>.

Contents

	Page
NOTATIONS AND ABBREVIATIONS	v
HIGHLIGHTS	vi
LABOUR MARKET ADVANCE RELEASE THIRD QUARTER 2016	1
Unemployment	1
Employment	2
Redundancy	3
EXPLANATORY NOTES	A1

Notations

- : Nil or negligible
- P : Preliminary
- Q : Quarter
- M : March
- J : June
- S : September
- D : December
- n.a. : Not applicable/not available
- p.a. : Per annum
- Cont'd : Continued

Abbreviations

- CPF : Central Provident Fund
- CPI : Consumer Price Index
- DOS : Department of Statistics
- FDW : Foreign Domestic Workers
- MOM : Ministry of Manpower
- SSIC : Singapore Standard Industrial Classification

HIGHLIGHTS

- Preliminary estimates showed that overall unemployment rate in September 2016 was unchanged from June 2016, and was broadly similar among residents and citizens. Overall employment contracted in the third quarter of 2016, after slower growth in the previous two quarters. While the number of layoffs fell from the previous quarter, it was higher than a year ago.
- Quarter-on-quarter, the seasonally adjusted unemployment rate was unchanged at 2.1% in September 2016, compared to June 2016. Over the same period, the unemployment rate remained broadly similar for residents (3.0% to 2.9%) and citizens (3.1% to 3.0%).
- In the third quarter of 2016, total employment contracted by -3,300, after slower growth in the previous two quarters. Employment declined in manufacturing (-3,700) for the eighth consecutive quarter. It also turned negative in construction (-5,200) after four quarters of moderated growth. Employment growth in services (5,700) was slower than in the previous quarter.
- In September 2016, total employment reached 3,670,200, 0.8% higher than a year ago. This was lower than the 1.3% growth in June 2016 and the average growth of about 2.0% in 2015.
- Based on preliminary estimates, some 4,100 workers were made redundant in the third quarter of 2016, down from the 4,800 in the previous quarter. However, the number of layoffs was higher than the 3,460 a year ago, amid subdued global economic conditions and internal economic restructuring. Over the quarter, layoffs fell in services and manufacturing, while it increased in construction.

Overview

Preliminary estimates showed that overall unemployment rate in September 2016 was unchanged from June 2016, and was broadly similar among residents and citizens. Overall employment contracted in the third quarter of 2016, after slower growth in the previous two quarters. While the number of layoffs fell from the previous quarter, it was higher than a year ago.

Unemployment

Overall unemployment rate unchanged, and remained broadly similar for residents and citizens

Preliminary estimates showed that quarter-on-quarter, the seasonally adjusted unemployment rate was unchanged at 2.1% in September 2016, compared to June 2016. Over the same period, the unemployment rate was broadly similar for residents (3.0% to 2.9%) and citizens (3.1% to 3.0%).

In September 2016, an estimated 66,500 residents, including 58,500 Singapore citizens were unemployed in September 2016. This was lower than 68,400 and 60,200 in June 2016.¹

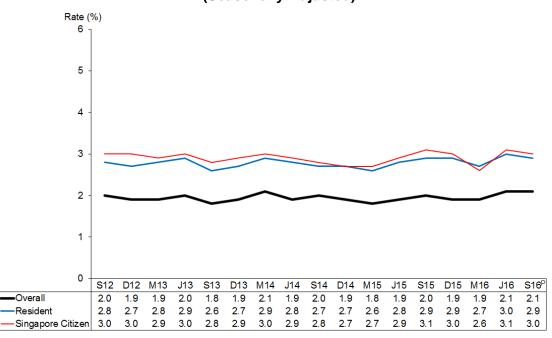


Chart 1: Unemployment Rate (Seasonally Adjusted)

Source: Labour Force Survey, Manpower Research & Statistics Department, MOM

P: Preliminary

¹ Based on seasonally adjusted data on number of unemployed persons.

Employment

Total employment contracted in the third quarter of 2016

Total employment contracted in the third quarter of 2016 (-3,300), after slower growth in the previous two quarters. This is the second time total employment has contracted since the 2008/2009 recession.

There was a broad-based slowdown in employment growth in the third quarter of 2016. Employment growth in services (5,700) slowed from the previous quarter (7,600). Employment in manufacturing continued to decline (-3,700) for the eighth consecutive quarter. The magnitude of decline was largely similar to the previous quarter (-3,400), as business outlook for the sector remained unchanged.² Employment change in construction also turned negative (-5,200), after four quarters of moderated increases. This occurred amid declines in private sector construction activities.³

In September 2016, total employment reached 3,670,200, 0.8% higher than a year ago. This was lower than the 1.3% growth in June 2016 and the average growth of about 2.0% in 2015.

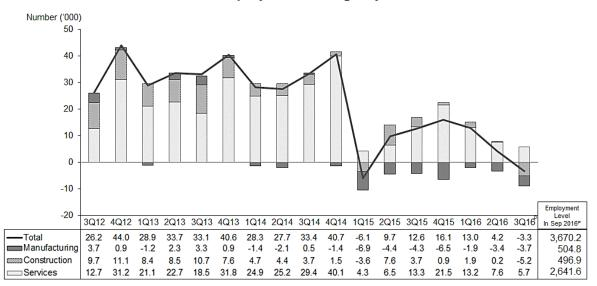


Chart 2: Employment Change By Sector

Source: Administrative Records and Labour Force Survey, Manpower Research & Statistics Department, MOM

P: Preliminary

Notes:

(1) Data are primarily from administrative records, with the self-employed component estimated from the Labour Force Survey.

(2) The industries are classified based on SSIC 2010 from 2009 onwards and SSIC 2005 before 2009.

(3) Data for the sectors do not add up to the total as the latter includes Agriculture, Fishing, Quarrying, Utilities and Sewerage & Waste Management.

² A majority of manufacturers (a weighted 77%) expect the business situation for the second half of 2016 to remain similar to the second quarter of 2016. *Source: EDB, 29 July 2016*

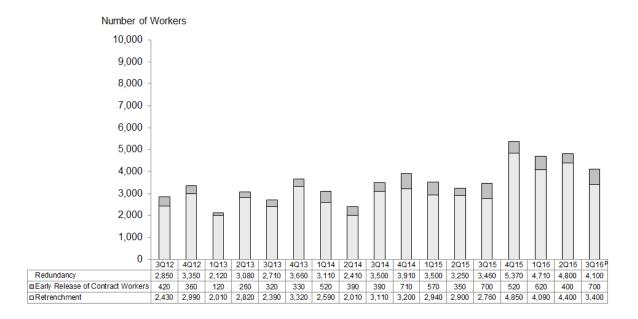
³ MTI's Advance Estimates of GDP, 14 October 2016

Redundancy

Layoffs fell from the previous quarter but higher than a year ago

Based on preliminary estimates, some 4,100 workers were made redundant in the third quarter of 2016, down from the 4,800 in the previous quarter. However, the number of redundancies was higher than the 3,460 a year ago, amid subdued global economic conditions and internal economic restructuring.

By sectors, redundancies fell over the quarter in services and manufacturing, while it increased in construction. Services continued to form the bulk of redundancies (59%) in the third quarter of 2016, followed by manufacturing (27%) and construction (15%).





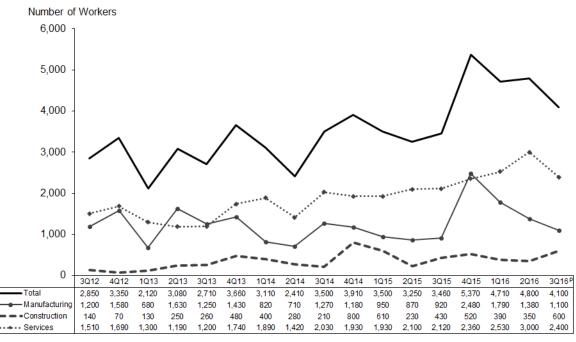


Chart 3.2: Redundancy By Sector

Source: Labour Market Survey, Manpower Research & Statistics Department, MOM

P: Preliminary

Notes:

(1) Data pertain to the public sector and private sector establishments each with at least 25 employees.

- (2) The industries are classified based on SSIC 2010.
- (3) Data for the three major sectors do not add up to the total as the latter includes Agriculture, Fishing, Quarrying, Utilities and Sewerage & Waste Management.
- (4) Data are rounded to the nearest 10. Hence, they may not add up due to rounding.

Unemployment

Source

Labour Force Survey

Coverage

The survey covers private households in Singapore. It excludes workers living in construction worksites, dormitories and workers' quarters at the workplace and persons commuting from abroad to work in Singapore. Estimates of the total labour force are derived by combining data on residents (also known as locals) obtained from the survey with foreign employment data compiled from administrative records.

Concepts and Definitions

Unemployed persons refer to persons aged 15 years and over who did not work but were actively looking and available for work during the reference period. They include persons who were not working but were taking steps to start their own business or taking up a new job after the reference period.

Unemployment rate is defined as the percentage of unemployed persons to the labour force (i.e. employed and unemployed persons) aged 15 years and over.

Long-term unemployed persons refer to persons aged 15 years and over who have been unemployed for 25 weeks or more.

Long-term unemployment rate is defined as the percentage of long-term unemployed persons to the labour force.

Uses and Limitations

The unemployment rate is probably the best-known measure of the labour market. It measures unutilised labour supply and is useful in the study of the economic cycle as it is closely related to economic fluctuations.

Unemployment can have frictional, cyclical and structural elements. As it takes time for job seekers and employers to find a match, there is always a certain level of frictional unemployment due to people changing jobs and from new entrants looking for work for the first time. Unemployment can also be structural e.g. arising from a mismatch between the job seekers and the job openings available. With structural unemployment, even if job vacancies and job seekers coexist in the labour market, they may not be matched over a long period of time. Finally, unemployment can be cyclical. This occurs when there is a general decline in demand for manpower as aggregate demand for goods and services fall in the event of a cyclical downturn. Unlike structural and frictional unemployment where the problem is in matching job openings with job seekers, cyclical unemployment occurs when there are not enough jobs to go around.

Unemployment can vary due to changes in demand or supply of manpower. It can decline if more people succeed in securing employment or when the unemployed persons stop looking for a job and leave the labour force either temporarily (e.g. to take up training) or permanently (e.g. to retire). Conversely, unemployment may rise due to increase in labour supply from new entrants or re-entrants to the labour market. It will also rise if more people quit their jobs to look for alternative employment or if there is an increase in layoffs.

Employment

Source

Primarily from administrative records. The self-employed component is estimated from the Labour Force Survey.

Coverage

Employment data comprise all persons in employment i.e. employees and the self-employed. However, it excludes men who are serving their 2-year full-time national service liability in the Singapore Armed Forces, Police and Civil Defence Forces.

Data on the number of local (also known as resident) employees are compiled from the Central Provident Fund (CPF) Board's administrative records of active contributors, defined as local employees who have at least one CPF contribution paid for him/her. A local employee is a Singapore citizen or Permanent Resident who is employed by an employer under a contract of service or other agreement entered into in Singapore. Every local employee and his/her employer are required to make monthly contributions to the CPF. The CPF is a compulsory savings scheme that provides workers financial security in old age and helps meet the needs of healthcare, home-ownership, family protection and asset enhancement.

Data on foreigners working in Singapore are compiled from administrative records of foreigners on valid work passes issued by the Ministry of Manpower. Foreigners can work in Singapore only if they have valid work passes issued by the Ministry of Manpower.

The number of self-employed residents is estimated from the Labour Force Survey. The self-employed comprises persons aged 15 years and over who are own account workers, employers or contributing family workers.

Concepts and Definitions

Employment change refers to the change in the number of persons who are in employment, derived by taking the difference in the employment level (i.e. number of employed persons) at the end of the reference period compared with the end of the preceding period. A positive change refers to the additional number of persons who are in employment, while a negative change refers to the decline in number of persons in employment.

Uses and Limitations

Analysis of employment change over time helps in understanding the impact of cyclical and structural changes in the economy on the demand for workers. In particular, the breakdown of employment by industry helps identify sectors where employment is growing or falling.

Conceptually, the change in employment over the reference period is the difference between people entering and exiting employment during the period. Users should not mistake an increase in employment as gross job creation i.e. the increase in employment in expanding establishments only.

Redundancy

Source

Labour Market Survey

Coverage

Before 2006, the survey covers private establishments with at least 25 employees. From 2006 onwards, the survey also includes the public sector comprising government ministries, organs of state and statutory boards.

Concepts and Definitions

Redundancy comprises retrenchment and early release of contract workers due to redundancy.

Retrenchment refers to the termination of employment of a permanent employee due to redundancy. In the public sector, it includes those who left service under the Special Resignation Scheme (introduced in April 1988) that allows redundant non-deployable Civil Service or Statutory Board employees to leave their organisations with compensation.

Early release of contract workers refers to employees on term contracts which were terminated prematurely because of redundancy.

Uses and Limitations

Data on redundancy are useful in the analysis of re-structuring or ailing industries.

The number of persons made redundant (flow) should not be confused with persons unemployed (stock). Not all persons made redundant will be unemployed as some will re-enter into employment or decide to leave the labour force.

OTHER PUBLICATIONS





Labour Market Second Quarter 2016	15/09/2016
Singapore Yearbook of Manpower Statistics 2016	30/06/2016
Manpower Statistics in Brief 2016	20/06/2016
Labour Market First Quarter 2016	13/06/2016
Report on Wage Practices 2015	02/06/2016
Redundancy and Re-entry into Employment 2015	20/04/2016
Labour Market 2015	15/03/2016
Job Vacancies 2015	03/02/2016
Labour Force in Singapore 2015	28/01/2016
Labour Market Third Quarter 2015	15/12/2015
Employer Supported Training 2014	05/10/2015
Conditions of Employment 2014	09/12/2014

Related Charts/Tables



Other Publications



More releases are available online @ http://stats.mom.gov.sg Subscribe to our email alert for the latest release