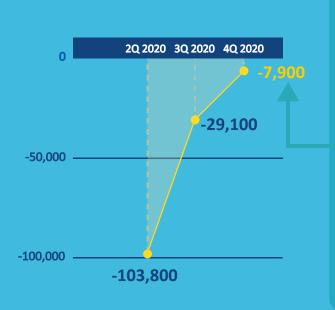
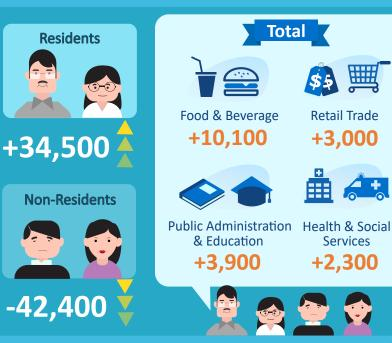
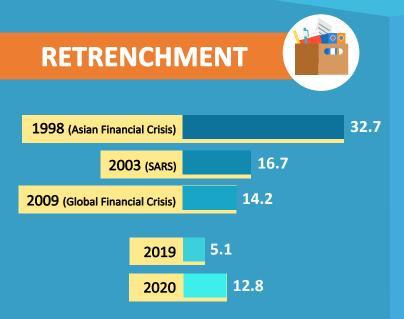
# ABOUR MARKET

# EMPLOYMENT

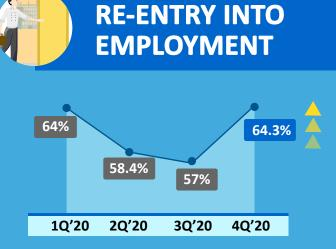




\*Total refers to Residents and Non-Residents

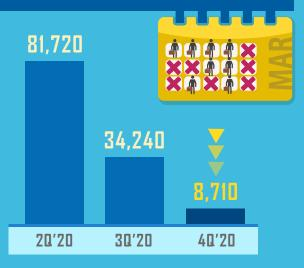


\*No. of retrenched employees per 1,000 employees; annual figures



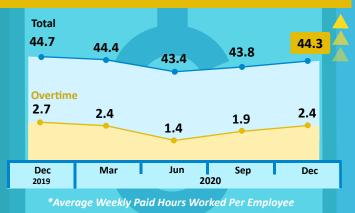
\*Proportion of residents who re-entered employment six months after retrenchment

## SHORT WORK-WEEK OR TEMPORARY LAYOFF





### **PAID HOURS WORKED**



### To know more about these indicators please visit stats.mom.gov.sg

Source: Labour Market 2020

Notes:

(1) "Residents" refer to Singapore Citizens and Permanent Residents

(2) Employment data excludes foreign domestic workers



Manpower Research and Statistics Department